

To: All WRS Users

From: WRS Development Team

Date: 05/27/2011

Re: System Update to Waiting Room Solutions

The WRS Development Team will be performing a software update to the Waiting Room Solutions System on or about May 27, 2011. This release will include the following items:

Manual Eligibility Check

Functionality has been added to identify the manual entry of patient insurance eligibility. If the "Eligibility Checked Manually" is checked under **Patient Management>Insurance**, the corresponding "e" eligibility symbol will appear as red under "Todays Appointments."

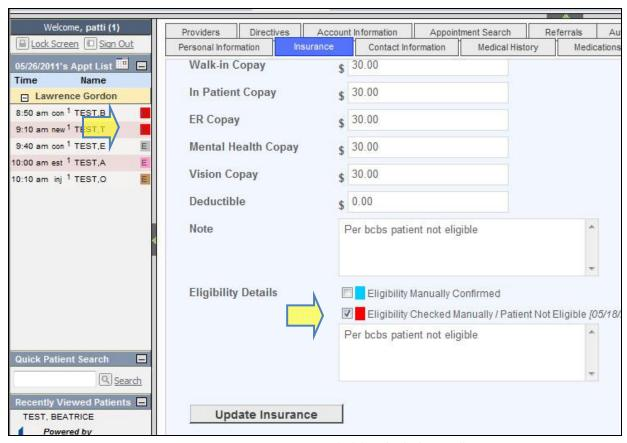


Figure 1: Patient Management> Eligibility Checked Manually

Double Booking and Unavailable Time Permissions

Separate user permissions for "Double booking" and "Booking on unavailable time" appointments have been added:

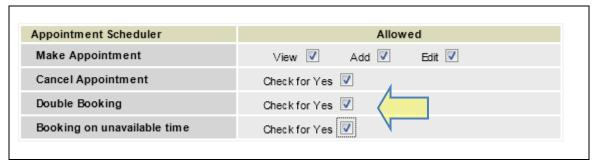


Figure 2: Administration> Resource Management>Resource Setup>USER NAME>Permissions

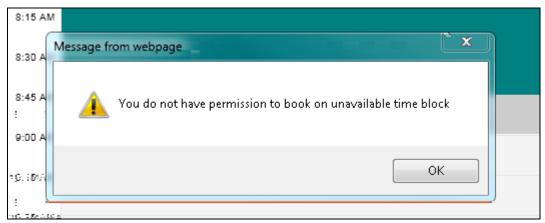


Figure 3: Scheduler>View Schedule>Unavailable Time Permission Warning

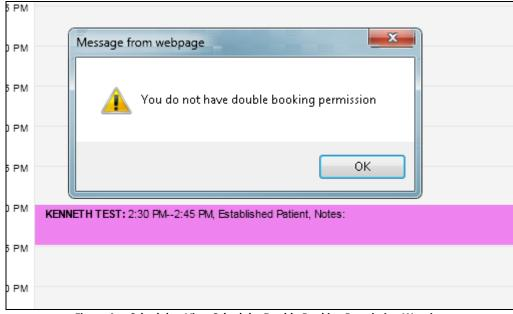


Figure 4: Scheduler>View Schedule>Double Booking Permission Warning

Schedule Exception Label

Functionality has been added to show the name of a schedule exception.

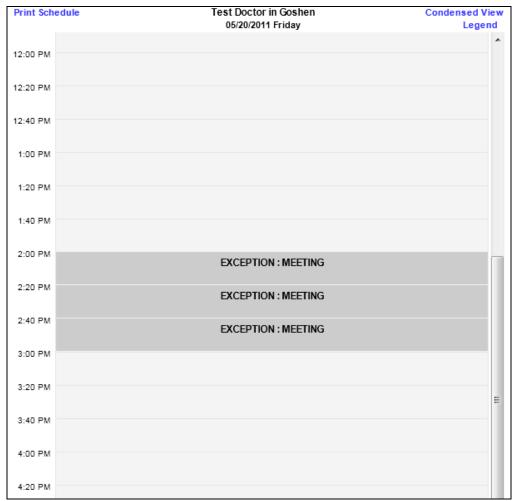


Figure 5: Scheduler>View Schedule>Exception Label

Recurring Appointments

Functionality to create recurring appointments has been added. When the user crates a new appointment a "Recurrence" link will be shown. Note that this function can only be accessed from the **Scheduler>Available Time Search** page.



Figure 6: Schedule>Available Time Search>Make New Appointment

Clicking on this link will launch the Recurrence Menu window. The user would then set the desired variables to create a series of recurring appointments for the patient:

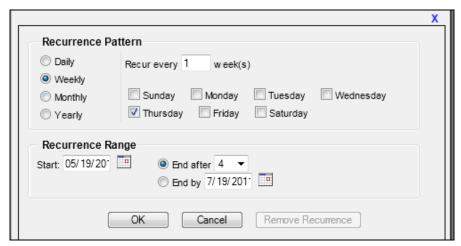


Figure 7: Schedule>Available Time Search>Make New Appointment>Recurrence

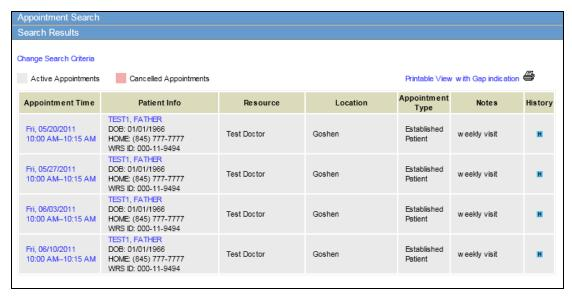


Figure 8: Scheduler>Appointment Search>PATIENT NAME> Recurring Appointments Listed

REFERRAL NOTE ENHANCEMENTS

The option to include the practice logo and a copy of the most recent note has been added to the existing Referral Note functionality. Be advised that "include note" will be checked for Referral Note Type 1 and unchecked for Referral Note Type 2, by default.

-										
	Resource Management	Patient I	Merge	Practice Setup	Scheduler Setup	EMR Setup	Order Tracking Setup	Medication Setup	System Settings	Logs
ŀ	Allergy Format Configurati	ion Not	te Misc.	Note DoubleCl	neck HPI Template	s Superbill	Categories CPT Superbill	ICD Superbill Ten	nplate Clone Tool	Referral Note Setup
	Upload Category Managem	ent M	edical C	ondition Manage	ement Surgery Hi	story Manage	ment Note Display Templa	ates		
1	Referral Note Manage	ement								
Edit Referral Note Template										
		Title:	Referral N	lote Type 1						
	Temp	plate:								
			my findi call me Thank y	ngs. If you sho at 845-294-874	uld have any ques	tions about y	ion. I have enclosed my n our patient's care, please ur patient.			
	Include practice	logo:								
	Include most recent i	note:	V							
		U	pdate							

Figure 9: Administration>EMR Setup>Referral Letter Setup>Template 1

Descurse Management Detion	nt Merge Practice Setup Scheduler Setup BMR Setup Order Tracking Setup Medication Setup System Settings Logs									
Resource management Patien	nt Merge Practice Setup Scheduler Setup									
Allergy Format Configuration N	Note Misc. Note DoubleCheck HPI Templates Superbill Categories CPT Superbill ICD Superbill Template Clone Tool Referral Note Setup									
Upload Category Management Medical Condition Management Surgery History Management Note Display Templates										
D.f I.N Marrier										
Referral Note Management										
Edit Referral Note Template										
Title:	Referral Note Type 2									
Template:										
	Thank you for referring Patient Name to me for evaluation. The following are my findings:									
	Diagnosis/Plan									
	Diagnosis: Problem text ICD-9 Code Status ■									
	Plan: Plan text More Diagnosis/Plans									
	MUTE DIAGNUSIS/FIAIS									
	Orders:									
	Order Descriptor Text									
	Voter Descriptor lext More Orders									
	Procedures:									
Include practice logo:										
Include most recent note:										
,										
	Update									

Figure 10: Administration>EMR Setup>Referral Letter Setup>Template 2



Figure 11: Referral Letter Sample with Practice Logo Included

VIEW NOTE ENHANCEMENTS

An additional note display entitled "4 - two columns with section breaks" has been added. In this template "HPI/ROS" information will display as 3 separate sections: "Chief Complaint", "HPI" and "ROS."

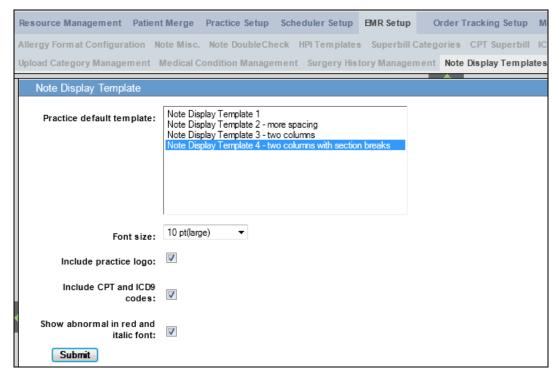


Figure 12: Administration>EMR Setup>Note Display Templates

Additional changes have been made to enhance the presentation and readability of all View Note Formats.




Figure 13: View Note (Template 4)

PHARMACY ENHANCEMENTS

Street and State information are now shown in the Pharmacy Selection dropdown on the Medications Page of all EMR Notes.

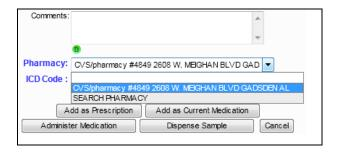


Figure 14: EMR>Medications>Add Prescription>Pharmacy